



Nigeria Centre for Disease Control

Protecting the health of Nigerians

www.ncdc.gov.ng

PLOT 801 EBITU UKIWE STREET, JABI ABUJA, NIGERIA. TOLL FREE CALL: 0800-970000-10. Email: info@ncdc.gov.ng



y f @NCDCgov

Lassa fever Situation Report

Epi Week 14: 30 March - 5 April 2020

Key Points

Table 1: Summary of current week (14), cumulative from Epi week 01–14, 2020 and comparison with previous year (2019)

Reporting Period	Suspected cases	Confirmed cases	Probable cases	Deaths (Confirmed cases)	Case Fatality Ratio (CFR)	States and LGAs affected (Confirmed cases)		
Current week (week 14)	93	12	0	3	25.0%	State(s): 5 LGA(s): 9		
2020 Cumulative (week 1-14)	4287	963	14	188	19.5%	State(s): 27 LGA(s): 126		
2019 Cumulative (week 1-14)	2133	537	15	122	22.7%	State(s): 21 LGA(s): 74		

Highlights

- In week 14, the number of new confirmed cases decreased from 19 cases in week 13. 2020 to 12 cases. These were reported from 5 States (Edo, Ondo, Ebonyi, Bauchi and Sokoto) (Table 3).
- Cumulatively from week 1 to week 14, 2020, 188 deaths have been reported with a case fatality rate (CFR) of 19.5% which is lower than the CFR for the same period in 2019 (22.7%).
- In total for 2020, 27 States have recorded at least one confirmed case across 126 Local Government Areas (Figure 2 and 3).
- Of all confirmed cases, 72% are from Edo (32%), Ondo (32%) and Ebonyi (8%) States.
- The predominant age-group affected is 21-30 years (Range: <1 to 78 years, Median Age: 33 years). The male to female ratio for confirmed cases is 1:1.2 (Figure 4).
- The number of suspected cases has significantly increased compared to that reported for the same period in 2019.
- No new Healthcare worker was affected in the reporting week 14.

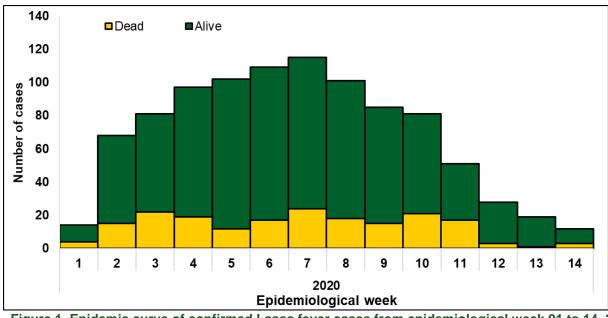


Figure 1. Epidemic curve of confirmed Lassa fever cases from epidemiological week 01 to 14, 2020

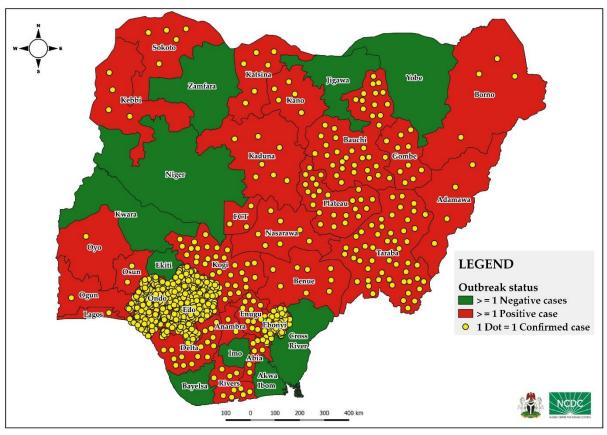


Figure 2. Confirmed Lassa fever cases by States in Nigeria, week 01-14, 2020

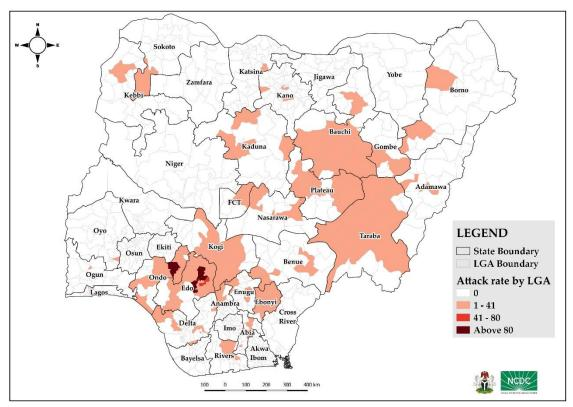


Figure 3. Confirmed Lassa fever rate per 100,000 population for LGAs in Nigeria, week 01-14, 2020

Table 2: Key indicators for current week 2020 and trend compared to previous week, Nigeria

Indicator	Number for current week	Trend from previous week	Cumulative number for 2020	
Probable cases	0	←→	14	
Health Care Worker affected	1	↑	37	
Cases undergoing treatment in Treatment centres	20	↓	985	
Contact tracing				
Cumulative contact listed	77	\	9574	
Contacts under follow up	959	→	959	
Contacts completed follow up	1553	↑	8556	
Symptomatic contacts	0	1	168	
Positive contacts	0	1	53	
Contacts lost to follow up	0	←→	6	

Key


Increase Decrease No difference

Lassa Fever Situation Report

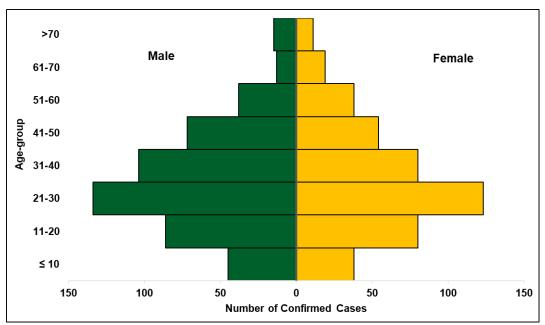
Table 3. Weekly and Cumulative number of suspected and confirmed cases for 2020

Epi **Week: 14 2020**

		Current week: (Week 14)								ative (W		
		Cases			Deaths		Cases	6		Deaths		
ı	States	Suspected	Confirmed	Trend	Probable	HCW*	(Confirmed Cases)	Suspected	Confirmed	Probable	HCW*	(Confirmed Cases)
1	Abia	1						50	5			2
2	Adamawa							17	4			1
3	Akwa Ibom							11				
4	Anambra							26	2			1
5	Bauchi	6	1					300	43	3	7	18
6	Bayelsa							5				
7	Benue					1	1	32	8		1	3
8	Borno							29	4		1	1
9	Cross River	1						11				
10	Delta	2		V				98	16		3	3
11	Ebonyi	7	1	•			1	247	73		1	16
12	Edo	42	5	A				1658	314	1	10	39
13	Ekiti							13				
14	Enugu	3						50	10			2
15	FCT	1						66	3			2
16	Gombe							40	7	1	1	2
17	lmo							18				
18	Jigawa							25			1	
19	Kaduna							121	7	2	1	5
20	Kano							12	5	2	3	1
21	Katsina							44	6	1	1	2
22	Kebbi							27	4			2
23	Kogi							97	34	1		8
24	Kwara							12				
25	Lagos							29	1			
26	Nasarawa							41	7			3
27	Niger							9				
28	Ogun							34	1			
29	Ondo	21	4	•			1	822	309	1	6	44
30	Osun							30	2			
31	Оуо							12	1			
32	Plateau	5		V				111	28			6
33	Rivers							20	9			3
34	Sokoto	1	1	A				23	5			3
35	Taraba	3						125	55	2	1	21
36	Yobe							5				
37	Zamfara							17				
	Total	93	12	•	0	1	3	4287	963	14	37	188



Lassa Fever Situation Report



Epi Week: 14 2020

Figure 4. Age and sex pyramid showing number of confirmed Lassa fever cases for 2020

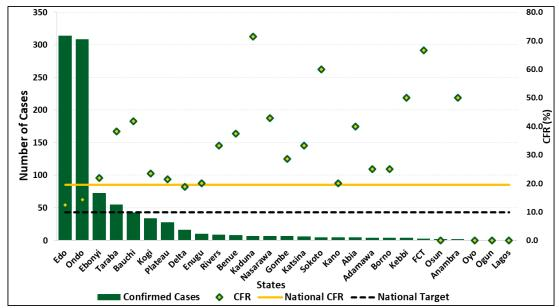


Figure 5: Number of confirmed cases with case fatality rate (CFR) by state, week 01-14, 2020

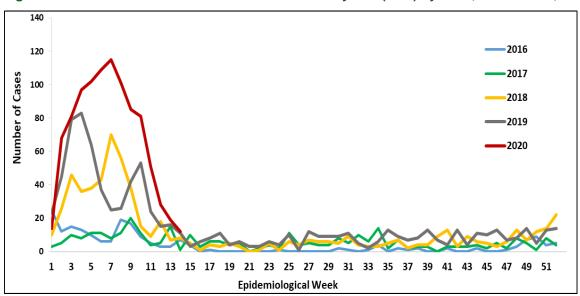


Figure 6: Trend of confirmed cases by epidemiological week, 2016 - 2020 (14), Nigeria

Response activities

 The National Emergency Operations Centre (EOC) has been activated to coordinate response activities across states. States with confirmed cases have activated state-level EOCs.

Epi **Week: 14 2020**

- National Rapid Response Teams have been deployed from NCDC to support response activities in ten States
- Surge staff (Doctors, Nurses, Laboratorians and Hygienist) deployed to ISTH and FMC Owo
- State Public Health Emergency Operations Centre activated in affected States
- The five molecular laboratories for Lassa fever testing in the NCDC network are working full capacity to ensure that all samples are tested and results provided within the shortest turnaround time
- NCDC is working to support every state in Nigeria to identify one treatment centre, while supporting existing ones with care, treatment and IPC commodities
- Risk communications and community engagement activities have been scaled up across states using television, radio, print, social media and other strategies
- Implementation of Lassa fever Environmental response campaign in high burden states by Federal Ministry of Environment

Notes on this report

Data Source

Information for this disease was case based data retrieved from the National Lassa fever Emergency Operations Centre.

Case definitions

- Suspected case: any individual presenting with one or more of the following: malaise, fever, headache, sore throat, cough, nausea, vomiting, diarrhoea, myalgia, chest pain, hearing loss and either a. History of contact with excreta or urine of rodents b. History of contact with a probable or confirmed Lassa fever case within a period of 21 days of onset of symptoms OR Any person with inexplicable bleeding/hemorrhagia.
- **Confirmed case**: any suspected case with laboratory confirmation (positive IgM antibody, PCR or virus isolation)
- Probable case: any suspected case (see definition above) who died or absconded without collection of specimen for laboratory testing
- **Contact:** Anyone who has been exposed to an infected person, or to an infected person's secretions, excretions, or tissues within three weeks of last contact with a confirmed or probable case of Lassa fever
- *Healthcare workers(HCW) infections may not necessarily be of nosocomial origin, proposed study to differentiate nosocomial healthcare worker infection from community infection

Calculations

Case Fatality Rate (CFR) for this disease is reported for confirmed cases only