Epi Week: 51 2021

Cholera Situation Report





Nigeria Centre for Disease Control

Protecting the health of Nigerians

www.ncdc.gov.ng

PLOT 801 EBITU UKIWE STREET, JABI ABUJA, NIGERIA. **TOLL FREE CALL**: 6232. **Email**: info@ncdc.gov.ng

@NCDCgov

Cholera Situation Report

WEEKLY EPIDEMIOLOGICAL REPORT 28

Epidemiological week 51: (20 December to 26 December 2021)

Key Points							
Table 1: Summa	ry of current week (Ep	i week 51 ,2021)					
Suspected	Deaths	Case Fatality	States	LGAs			
Cases	(Suspected cases)	Ratio (%)	Reporting Cases	Reporting cases			
280	0	0.0%	8	22			

Table 2: Cumulative summary from Epi week 1 - 51,2021

Suspected			States	LGAs	
Cases			Reporting Cases	Reporting cases	
111,016	3,604	3.2%	34	435	

Week 51 Highlights

- Thirty-three states and FCT have reported suspected cholera cases in 2021. These are Abia, Adamawa, Akwa Ibom, Bauchi, Bayelsa, Benue, Borno, Cross River, Delta, Ebonyi, Ekiti, Enugu, FCT, Gombe, Jigawa, Kaduna, Kano, Katsina, Kebbi, Kogi, Kwara, Lagos, Nasarawa, Niger, Ogun, Ondo, Osun, Oyo, Plateau, Sokoto, Taraba, Yobe, Rivers and Zamfara
- In the reporting week, 8 states reported 280 suspected cases Borno (196), Lagos (38), Adamawa (25), Nasarawa (16), Akwa Ibom (2), Kwara (1), Abia (1) and Ekiti (1)
- There was **2% decrease in the number of new suspected cases** in week 51 (280) compared with week 50 (285)
- Borno (196), Lagos (38) and Adamawa (25) account for 93% of 280 suspected cases reported in week 51
- During the reporting week, 13 Cholera Rapid Diagnostic Test (RDT) was conducted. RDT conducted were from Adamawa (11), Nasarawa (1) and Abia (1). Of this, a total of 3 (23%) were positive
- 10 stool culture was conducted. Stool culture conducted were from Borno (5) and Nasarawa (5) Of this, none (0%) were positive
- Of the cases reported, there was no death from eight states reporting with a weekly case fatality ratio (CFR) of 0.0%
- One new state reported cases in week 51 (Akwa Ibom)
- The national multi-sectoral Cholera TWG continues to monitor and coordinate response across states

Cumulative Epi-Summary

- As of 26th December 2021, a total of 111,016 suspected cases including 3,604 deaths (CFR 3.2%) have been reported from 33 states and FCT in 2021
- Of the suspected cases since the beginning of the year, **age group 5 14 years** is the most affected age group for male and female
- Of all suspected cases, 50% are males and 50% are females
- Four states Bauchi (19,558 cases), Jigawa (15,141 cases) Kano (12,116 cases), and Zamfara (11,931 cases) account for 53% of all cumulative cases
- Eleven LGAs across five states Bauchi (4), Zamfara (4), Kano (1), Katsina (1) and Borno (1) reported more than 1,000 cases each this year

Figure 1: National Epidemic curve of weekly reported Cholera cases, week 1 to week 51, 2021

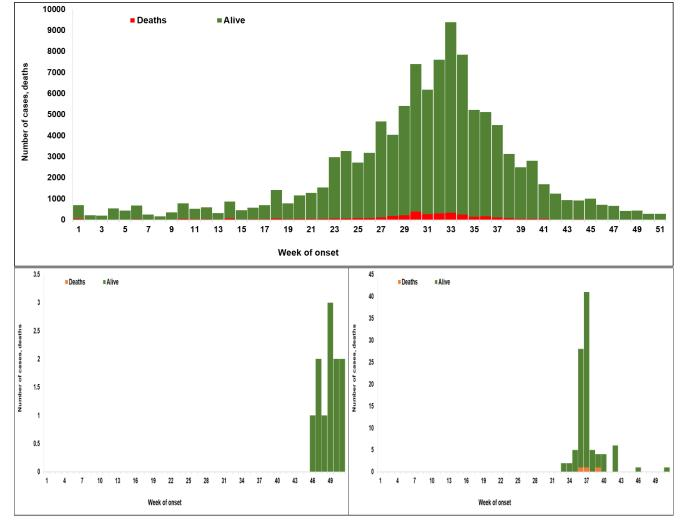


Fig 2: Akwa Ibom epidemic curve, week 1 to week 51, 2021

Fig 3: Abia epidemic curve, week 1 to week 51, 2021

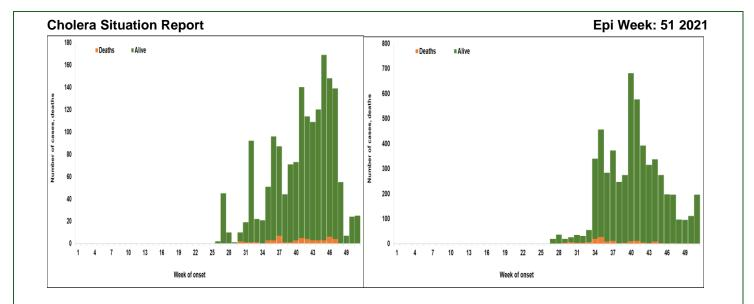


Fig 4: Adamawa epidemic curve, week 1 to week 51, 2021



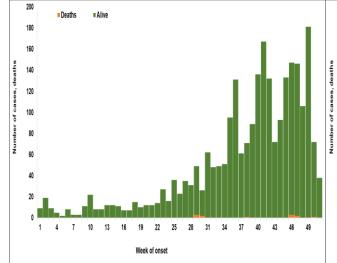


Fig 6: Lagos epidemic curve, week 1 to week 51, 2021

Table 3: Top 10 states in cumulative cases

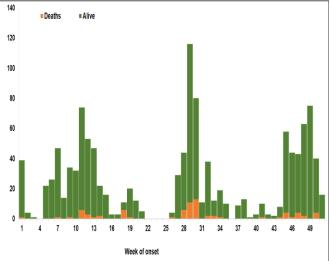


Fig 7: Nasarawa epidemic curve, week 1 to week 51, 2021

No	State	Cases	Percent of cumulative cases	Cumulative % of total cases
1	Bauchi	19,558	18%	18%
2	Jigawa	15,141	14%	31%
3	Kano	12,116	11%	42%
4	Zamfara	11,931	11%	53%
5	Katsina	9,209	8%	61%
6	Sokoto	8,477	8%	69%
7	Kebbi	5,959	5%	74%
8	Borno	5,666	5%	79%
9	Yobe	4,002	4%	83%
10	Niger	2,821	3%	85%
Total	-	94,880	85%	

Table 4: Top 15 Local Government Areas (LGAs) in cumulative cases

				% of cumulative	
No	LGA	State	Cases	cases	Cumulative %
1	Bauchi	Bauchi	9336	8%	8%
2	Zurmi	Zamfara	2889	3%	11%
3	Anka	Zamfara	2637	2%	13%
4	Shinkafi	Zamfara	2342	2%	15%
5	Funtua	Katsina	2046	2%	17%
6	Gusau	Zamfara	2012	2%	19%
7	Sumaila	Kano	1923	2%	21%
8	Toro	Bauchi	1921	2%	23%
9	Maiduguri	Borno	1655	1%	24%
10	Ganjuwa	Bauchi	1311	1%	25%
11	Tafawa Balewa	Bauchi	1107	1%	26%
12	Gwadabawa	Sokoto	969	1%	27%
13	Dange-Shuni	Sokoto	958	1%	28%
14	Damaturu	Yobe	896	1%	29%
15	Ningi	Bauchi	860	1%	30%
Total			32,862	30%	

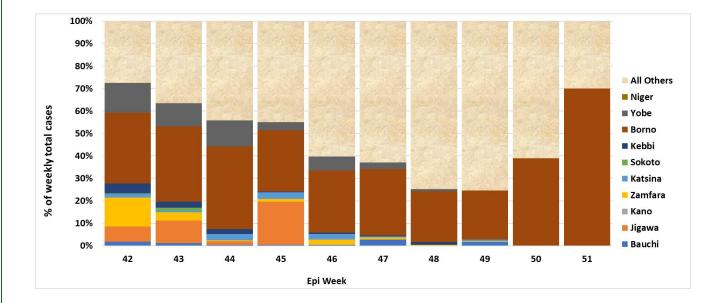
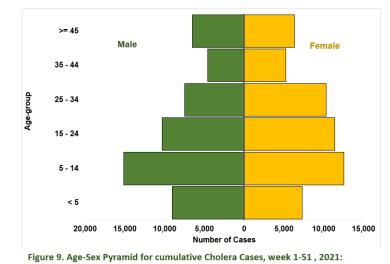


Figure 8: Percentage contribution of weekly cases by state in recent 10 weeks, week 42 - 51, 2021

N=110,438

Epi Week: 51 2021



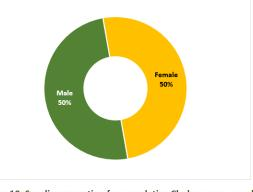


Figure 10. Sex disaggregation for cumulative Cholera cases, week 1-51 , 2021: N=110,438

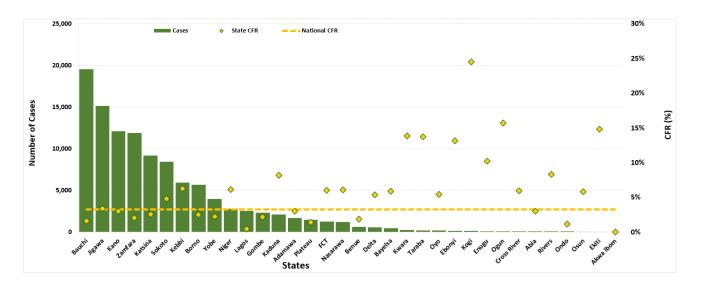


Figure 11: Number of cumulative cholera cases with case fatality ratio (CFR) by state, week 1 - 51, 2021

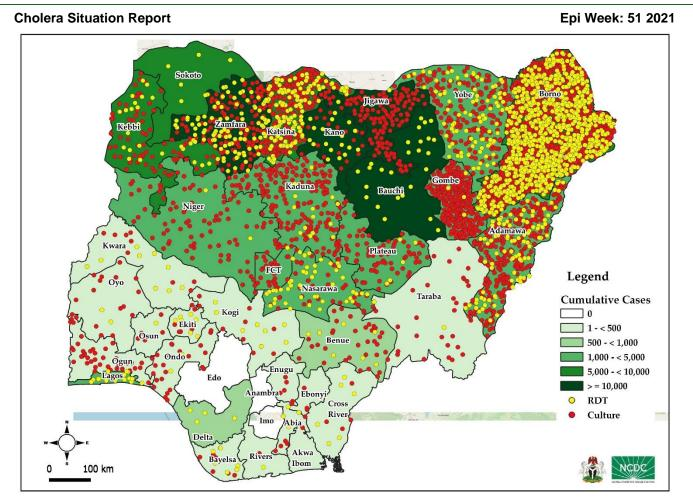


Figure 12. Map of Nigeria showing states with RDT + Culture confirmation and suspected cases, week 1 - 51, 2021

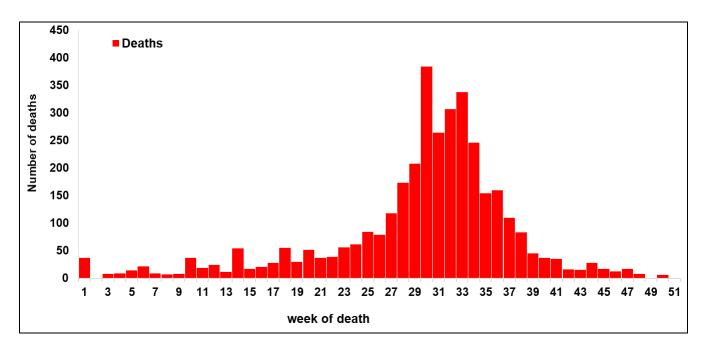


Figure 13: Trends in Deaths, week 1 - 51, 2021, Nigeria

Cholera Situation Report

Table 5. Summary table for Weekly & Cumulative number of Cholera Cases, for 2021

States			Currer	t week	: (Week 5	1)			Cumu	lative (Wee	k 1 - 51)	
Reporting State	State	Cases		1	Deaths	Te	Tests				Tests	
	cases in 2021 outbreak status*	Cases	% change	Deaths	% change	RDT (%Pos)	Culture (%pos)	Cases	Deaths	CFR	RDT (%Pos)	Culture (%pos)
1 Bauchi	Active							19,558	320	1.6%	152 (67%)	25 (100%
2 Jigawa								15,141	517	3.4%	507 (2%)	
3 Kano								12,116	368	3.0%	21 (95%)	21 (81%
4 Zamfara	Active							11,931	244	2.0%	147 (67%)	100 (74%
5 Katsina	Active							9,209	238	2.6%	222 (23%)	139 (12%
6 Sokoto								8,477	410	4.8%		5 (80%
7 Kebbi								5,959	375	6.3%	71 (66%)	25 (72%
8 Borno	Active	196	▲ 77%				5 (0%)	5,666	142	2.5%	1734 (9%)	906 (8%
9 Yobe								4,002	91	2.3%	167 (52%)	89 (90%
10 Niger								2,821	174	6.2%	79 (61%)	
11 Lagos	Active	38	▼ 47%		▼ 100)%		2,542	12	0.5%		21 (43%
12 Gombe	Active		▼ 100%					2,345	51	2.2%	294 (84%)	5 (60%
13 Kaduna								2,132	175	8.2%	190 (53%)	15 (87%
14 Adamawa	Active	25	▲ 4%			11 (9%)	1,694	51	3.0%	285 (63%)	96 (65%
15 Plateau								1,490	21	1.4%	76 (43%)	5 (0%
16 FCT								1,286	77	6.0%	29 (72%)	
17 Nasarawa	Active	16	▼ 60%		▼ 100	0% 1 (100%) 5 (0%)	1,236	75	6.1%	36 (75%)	48 (69%
18 Benue	Active							638	12	1.9%	33 (64%)	7 (57%
19 Delta								578	31	5.4%		5 (40%
20 Bayelsa	Active							474	28	5.9%	8 (75%)	6 (0%
21 Kwara	Active	1	▼ 97%		▼ 100)%		253	35	13.8%	10 (70%)	8 (0%
22 Taraba								218	30	13.8%	30 (50%)	
23 Oyo								201	11	5.5%	14 (50%)	1 (100%
24 Ebonyi								175	23	13.1%	3 (100%)	
25 Kogi								151	37	24.5%	9 (78%)	8 (50%
26 Enugu								127	13	10.2%	7 (100%)	
27 Ogun								108	17	15.7%	46 (63%)	
28 Cross River								101	6	5.9%	4 (75%)	6 (33%
29 Abia	Active	1	▲ 100%			1 (100%)	99	3	3.0%	6 (50%)	5 (40%
30 Rivers	Active	_	▼ 100%			- (1	96	8	8.3%	1 (0%)	1 (0%
31 Ondo	Active		▼ 100%					85	1	1.2%	22 (5%)	2 (50%
32 Osun			. 20070					69	4	5.8%	5 (20%)	3 (0%
33 Ekiti	Active	1	▲ 100%					27	4	14.8%	5 (20%)	8 (25%
34 Akwa Ibom		2	_ 100/0					11	-	0.0%	5 (0070)	0 (23/0
		-										
National	16	280	▼ 2%	0	▼ 100	% 13 (23%) 10 (0%)	111,016	3,604	3.2%	4213 (32%)	1560 (28%

Table 6: Response activities

Pillar	Activities to date	Next steps
Coordination	 Response is being coordinated by the national multi-sectoral TWG hosted at NCDC, in collaboration with Federal Ministry of Health (FMOH), Federal Ministry of Water Resources (FMWR), Federal Ministry of Environment (FMEnvrt), and partners National Rapid Response Teams (RRTs) with response commodities deployed by NCDC to support the response in sixteen states - Benue, Kano, Kaduna, Zamfara, Bauchi, Plateau, Jigawa, Katsina, Niger, Gombe, Sokoto, Kebbi, Oyo, Yobe, Adamawa, Borno, Ogun, Cross River and the FCT Conducted zonal level trainings on cholera detection, reporting and case management 	 The national multi- sectoral Cholera TWG continues to coordinate the national response Continue sub-national level trainings on cholera detection, reporting and case management Planned After Action Review (AAR)
Surveillance	 Ongoing surveillance in all states through the routine Integrated Disease Surveillance and Response (IDSR) and Event Based Surveillance (EBS) Providing offsite/onsite support to states and follow up for daily reporting and progress with response activities 	 Continue data collation and harmonisation Continue zonal level trainings on data analysis
Case Management & IPC	 Provided technical support and response commodities to affected states Conducted workshop on cholera case management guideline, treatment protocol and SOP harmonization 	 Continue providing technical support on case management and IPC to states Continue training of Health Care Workers (HCW) on management of cholera Continuous follow up with states for updates and support
Laboratory	 Supported testing of samples received from Benue, Niger, Plateau, Bauchi, Jigawa, Kaduna, Kano, Kwara, Katsina, Enugu, Bayelsa, Adamawa, Nasarawa, Gombe, Yobe, Borno, Oyo, Kebbi, Sokoto, Ebonyi, Abia, Taraba, Ondo and FCT at NCDC National Reference Laboratory (NRL), Abuja Ongoing testing across state-level laboratories 	 Planned sub-national level training of Laboratory Scientists on sample collection and analysis
WASH	 Hygiene promotion, provision of safe water, water chlorination, household disinfection and sensitisation on dangers of open defecation ongoing in high-risk communities 	 Continue distribution of hygiene kits to affected states

Cholera Situation Rep	ort	Epi Week: 51 2021
Logistics	 by WASH sector partners and Community Health Volunteers in the affected states Continuous construction of sanitation and hygiene facilities with boreholes in cholera hotspots Essential response commodities are being 	Continue supporting
	distributed to all cholera affected states	affected states with essential response commodities
Vaccination (led by NPHCDA)	 Epidemiological trend is being monitored to guide ICG request for planned vaccination campaigns Reactive OCV campaigns were conducted in March at Agatu LGA, Benue State; July at Bauchi LGA, Bauchi State; October at Dutse, Birnin-Kudu and Hadejia LGAs of Jigawa state, Damaturu LGA of Yobe state 	 Continue monitoring epidemiological trend to guide ICG request for planned vaccination campaigns Planned OCV campaigns in: Zamfara State (LGAs: Shinkafi, Zurmi)
Risk communication	 Cholera jingles are being aired in English and local languages Community social mobilisation, media interviews, distribution of Information, Education and Communication (IEC) materials and awareness campaigns ongoing in affected communities Conducted Ministerial press briefings 	 Continue airing of cholera jingles and distribution of IEC materials Continue media engagement meetings and training of journalist, other media professionals Continued follow-up with states for update on risk communication
State Response	Multi-sectoral State-level EOCs currently activated in Zamfara, Bauchi, Adamawa and Borno	Continue supporting state response activities

Cholera Situation Report

Challenges

- Difficulty in accessing some communities due to security concerns
- Open defecation in affected communities
- Lack of potable drinking water in some rural areas and urban slums
- Inadequate vaccines to cover all LGAs, wards and settlements with cholera outbreaks
- Inadequate health facility infrastructure and cholera commodities for management of patients (Ringer's lactate and ORS)
- Inadequate trained personnel in states for case management
- Poor and inconsistent reporting from states

Next Steps

- Conduct training on cholera surveillance, hotspot mapping and develop state level preparedness and response plans
- Maintain communication with and support to states for data reporting and response
- Conduct OCV campaigns in Zamfara State
- Develop and submit cholera vaccination request to International Coordinating Group (ICG) and the Global Task Force for Cholera Control (GTFCC) for reactive and preventive cholera campaign with NPHCDA
- Continue advocacy to State Governments to increase funding in WASH infrastructure
- Pre-position response commodities across states
- Build capacity for sample collection, transportation and laboratory diagnosis
- Planned deployment of RRTs to more affected states
- Planned After Action Review (AAR)
- Scale up risk communications

Notes on this report

Data Source

Information for this disease was case based data retrieved from the National Cholera Emergency Operations Centre.

Case definitions

Suspected Case:

- Any patient aged ≥2 years with acute watery diarrhoea and severe dehydration or dying from acute watery diarrhoea with or without vomiting
- In areas where a Cholera outbreak is declared, any person presenting with or dying from acute watery diarrhoea with or without vomiting

Confirmed Case: A suspected case in which Vibrio cholerae O1 or O139 has been isolated in the stool by culture

Erratum

• A backlog of 148 cases were added to the 137 cases for week 50 and makes a total of 285 cases

DATA AS REPORTED AND ACCURATE BY NCDC AS AT MIDNIGHT 26th DECEMBER 2021